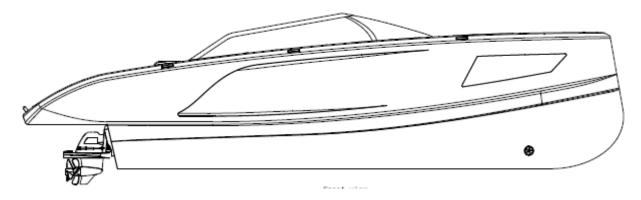


# 2023/24 Model Year specifications for Furyan F35 Eco Hybrid





## **Principal Dimensions**

Length Overall:	35'0" (10.66m)
Beam:	10'7" (3.5m)
Draught:	2'4" (0.75m) unloaded
Berths:	2 + 2

Fuel Capacity*:		
Displacement (dry):		
Water capacity:		
Black waste:		
*Range extender		

48 gallons (220 litres) 5.5tonnes (5,500 kgs) 48 gallons (220 litres) 20 gallons (90 litres)

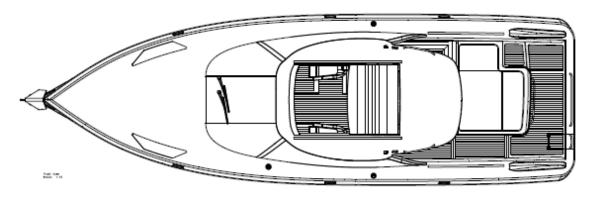
## E-Motors & Performance

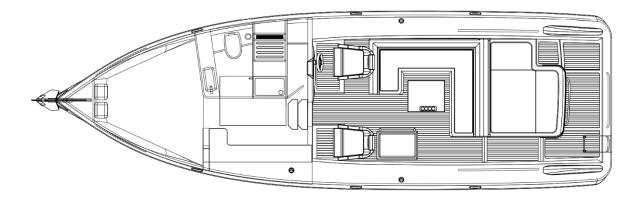
Serial hybrid system with the Cascade seamless power modulation and integrated 90kW (120hp) IC range extending with Axial Flux generator 2 x 200kW Axial Flux high power density electric motors (2 x 228bhp)

Type approval CE Category B Speed 38 knots Cruise 25 knots Eco 12 knots Max persons capacity: 8



Main Deck





All items listed are standard specification except those marked \*

#### Deck

Anchor retractable bow	roller	Anchor chain locker
Anchor chain (8mm x 3	0mm)	Anchor winch (electric)
Anchor winch remote c	ontrols	Controls for E-motor bay fire extinguisher system
Chain stopper (10mm)		Self-stowing stainless steel (11kgs) Bruce Anchor
Bilge pump switches wi	th integral operati	ng warning lights and audible alarms, secondary
independent system in Hi voltage battery compartment		
Bilge pump high capacity emergency pump system		
Fuel filler (range extend	ler)	Moulded non slip deck surface
Hot and cold water handheld transom shower		
Mooring lines (6 x 2.5m	)	Fenders (x6) with quick locks
Navigation lights		Rear access doors
Recessed self-draining area on foredeck for sunbed cushions		
Toughened, single piece, curved glass windscreen		
Stainless steel pop-up of	leats	Horn
Water filler		Waste outlet



## Helm Position

Bow and stern thruster switch joysticks Steering :- Adjustable steering wheel with Zipwake trim tabs control panel Optimus EPS, Electronic Helm, with Smart Windscreen wipers (2) Cylinder steering the sterndrive, via the Hydraulic Screen demister/heater Steering Pump Display screen (2x12") Raymarine, Axiom and New Eagle E-Motor and battery control and full system monitoring Raymarine EV-200 Autopilot Electronic single-lever throttle and control modes Full E-Motor monitoring; on screen, including all digital, batteries, power management, range extender, all with audible alarms, E-Motor hour meters and sterndrive position indicator. Raymarine VHF marine radio Single helm seats – adjustably for-aft USB socket Drinks holder Compass

#### **Electrical Systems**

All 240V, 12V circuits with circuit protection	Electrical sockets
Heavy duty circuit breakers	Isolating switches to all batteries
	-
<u>12Volt:</u>	<u>240 Volt:</u>
2 x batteries for domestic use	Polarity check & earth leakage protection system
1x battery for bow thruster	Regulated battery inverter/charger

#### 400/800 Volt:

Battery HV to LV crossover system

High-capacity lithium battery system, BMS (Battery Management System) to prevents thermal runaway, battery packs are PCM Immersion liquid cooled using Shell Dielectric Standard: 3 x 63kWh battery packs, total 189kWh (upgrade 4 x 63kWh packs, total 252kWh) High voltage (HV) chargers connections for AC-DC and DC-DC fast charging

Shore power supply

### Cockpit

Audio unit with Bluetooth connectivity waterproof speakers (2 x 8")			
Bar unit with sink, cooking hob, fridge 65	U-formed seating area, cockpit cushions,		
litres and drawer fridge, 30 litres under helm	Silvertex , fill in table cushion (full size bed)		
seat			
E-Motor bay access hatch	Electric height adjustable table		
Forward and aft facing seating with fender stowage under and Integrated sunbed			
Manual bilge pumps	Moulded non-slip deck surface		
LED lights to aft deck & steps	Stowage bins		
Transom safety rails	Transom swim deck and ladder		
Tonneau cover and Sliding sunroof (coupe)	USB socket		



#### Saloon

Access to head with companionway timber steps 'V' shape sofa double bed, with stowage lockers under bed	Electrical distribution panel Fire extinguisher (manual) Sliding companionway door to cockpit
LED ceiling lights	Fusion Apollo RA770 Marine stereo
Large panorama side windows and deck sky	Lockers (overhead) 2 x half height hanging
light windows	lockers and stowage draws

## Hull form and Construction

Wave piercing bow, deep "V" hull design by Furyan CFD and Petestep Naval Architects with Petestep deflector design.

Design, layout and detailing by Furyan Yacht Design Studio

Moulded side intake transom exit spray deflectors

Resin prepreg Bio resin Flax with Nomex core for the hull & internal liner, transverse & longitudinal strengthening pre-moulded stringers throughout hull and integrally moulded engine bearers.

Hull and deck colours to customer specification\* Antifoul protected hull wrap\*

## Head

Automatic shower tray pump-out systemElectric silent-flush freshwater toiletFull set of bathroom fittingsMirrored cabinet doorsSeparate full standing-height shower with adjustable shower headVanity unit locker and basin with hot and cold pressurised water

## **Engines and Sterndrive**

Automatic engine bay fire extinguisher system and HV battery compartmentSeacocks on all inlets/outlets below the waterlineZipwake trim tabsStern thrustersE-motor, battery pack and range extenderHeat exchanger cooling system

## **Fuel System**

Emergency fuel shut-off valves for range extender IC engine Water separators and fuel filters Single fuel tank (220 litres)

## **Freshwater System**

Automatic, pressurised supply Water tank (220 litres) Isotemp Tubby 40 Litres = 8.8 Gallons Water heater

Black Waste Holding tank (90 litres)

Macerator pump





All items listed are standard specification except those marked \*

## For further information

Visit www.furyanmarinetechnology.com

Call 02381 849 807

Whilst every effort is made to keep all sales literature up to date, it should not be regarded as an infallible statement of current specifications and does not constitute an offer for the sale of any particular boat. We have a policy of continuous improvement and reserve the right to make alterations and upgrades to designs specifications without notice. Appointed dealers and sales representatives are not agents of Furyan Marine Technology Ltd and are not authorised to commit Furyan Marine Technology Ltd by any express or implied undertaking or representation. Performance estimates are given in good faith but are in no way guaranteed. A range of factors can affect performance including dirt on the bottom of the boat, damage to the propellers, external water and air temperatures, the weight of the crew, fuel and water carried can all affect performance.







We design and manufacture eco hybrid motor cruisers in the UK, supplying hybrid and electric propulsion systems and consultancy services on sustainable manufacturing